

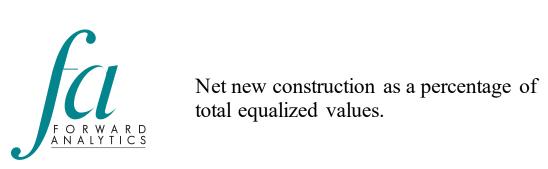
County	2000	2001	2002	2003	2004
Adams	2.69%	2.24%	2.30%	2.22%	2.07%
Ashland	2.66%	2.07%	2.04%	1.66%	1.57%
Barron	2.87%	2.83%	2.60%	3.08%	2.94%
Bayfield	2.13%	1.76%	1.75%	1.34%	1.41%
Brown	3.88%	3.91%	3.74%	3.46%	3.56%
Buffalo	2.11%	1.71%	1.03%	1.06%	1.50%
Burnett	2.43%	2.53%	1.30%	1.90%	1.60%
Calumet	5.08%	4.74%	5.59%	5.04%	5.01%
Chippewa	4.93%	3.41%	2.72%	2.80%	2.75%
Clark	2.62%	1.74%	1.99%	2.00%	2.16%
Columbia	3.31%	2.48%	2.34%	2.49%	2.69%
Crawford	2.02%	1.39%	2.56%	1.10%	1.90%
Dane	3.55%	3.86%	3.64%	3.50%	4.09%
Dodge	2.08%	2.37%	2.03%	1.74%	1.91%
Door	2.90%	2.43%	2.25%	1.94%	2.02%
Douglas	2.23%	1.93%	1.70%	1.50%	1.48%
Dunn	3.75%	3.46%	3.41%	4.80%	2.89%
Eau Claire	3.06%	3.52%	2.75%	2.59%	2.96%
Florence	1.15%	0.80%	1.67%	1.50%	1.56%
Fond du Lac	2.50%	2.31%	2.28%	2.25%	2.68%
Forest	1.96%	1.31%	1.46%	1.67%	1.40%
Grant	2.16%	2.23%	1.84%	1.95%	1.75%
Green	2.58%	2.19%	3.49%	2.74%	3.25%
Green Lake	1.75%	1.51%	1.82%	1.51%	1.28%
Iowa	2.26%	1.52%	2.10%	2.12%	2.99%
Iron	1.63%	1.47%	0.70%	1.28%	1.86%
Jackson	1.82%	2.15%	2.13%	2.71%	2.05%
Jefferson	2.79%	2.52%	2.72%	2.44%	2.27%



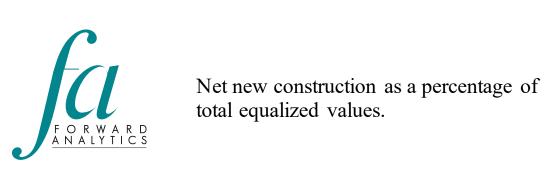
County	2000	2001	2002	2003	2004
Juneau	2.77%	3.62%	3.26%	2.44%	2.87%
Kenosha	3.19%	2.51%	2.73%	2.77%	2.65%
Kewaunee	3.66%	3.66%	3.96%	3.33%	2.46%
La Crosse	2.69%	2.69%	2.51%	2.41%	2.65%
Lafayette	1.28%	1.65%	1.87%	1.83%	2.11%
Langlade	2.43%	2.56%	2.30%	1.68%	1.85%
Lincoln	1.88%	1.70%	1.38%	1.71%	1.57%
Manitowoc	2.60%	2.33%	2.35%	2.18%	1.72%
Marathon	2.73%	2.44%	2.21%	2.20%	2.41%
Marinette	2.18%	1.94%	1.97%	2.37%	2.04%
Marquette	2.88%	2.49%	2.37%	1.93%	1.77%
Menominee	2.35%	1.89%	3.29%	2.79%	1.19%
Milwaukee	1.20%	1.36%	1.05%	1.38%	1.50%
Monroe	3.68%	4.31%	2.51%	2.98%	2.48%
Oconto	4.32%	3.76%	3.13%	2.76%	3.18%
Oneida	2.24%	2.12%	2.43%	1.76%	1.55%
Outagamie	3.32%	3.39%	2.93%	3.25%	3.48%
Ozaukee	2.93%	3.05%	2.71%	2.49%	2.85%
Pepin	1.55%	2.23%	2.55%	3.06%	2.76%
Pierce	3.27%	3.07%	3.42%	3.92%	3.15%
Polk	3.17%	3.18%	2.93%	2.40%	2.68%
Portage	2.87%	2.28%	2.49%	2.09%	2.35%
Price	2.04%	2.36%	1.67%	1.43%	1.33%
Racine	2.36%	1.98%	2.31%	2.22%	2.46%
Richland	2.40%	2.61%	0.95%	1.67%	1.66%
Rock	2.22%	2.34%	2.22%	2.15%	2.12%
Rusk	2.70%	1.79%	1.79%	1.62%	2.18%
St Croix	2.48%	2.32%	2.61%	2.68%	2.80%




County	2000	2001	2002	2003	2004
Sauk	5.82%	5.38%	6.74%	6.44%	6.28%
Sawyer	4.22%	3.84%	3.94%	4.09%	4.14%
Shawano	1.85%	1.75%	1.68%	2.24%	1.92%
Sheboygan	2.53%	2.67%	2.04%	2.51%	2.96%
Taylor	1.93%	1.55%	3.25%	1.40%	1.28%
Trempealeau	2.70%	2.90%	2.05%	2.25%	2.23%
Vernon	2.75%	3.02%	2.46%	2.45%	2.43%
Vilas	1.88%	1.64%	1.76%	1.72%	1.56%
Walworth	2.23%	2.36%	2.35%	2.34%	2.54%
Washburn	2.43%	2.61%	1.54%	1.94%	2.18%
Washington	3.54%	3.49%	2.75%	3.29%	3.50%
Waukesha	3.45%	2.92%	2.81%	2.49%	2.26%
Waupaca	2.93%	2.55%	2.71%	2.70%	2.86%
Waushara	2.80%	2.83%	2.62%	2.08%	1.99%
Winnebago	2.98%	3.14%	2.76%	2.74%	2.68%
Wood	2.22%	2.08%	1.32%	1.09%	1.65%
State Total	2.78%	2.69%	2.54%	2.52%	2.61%



County	2005	2006	2007	2008	2009
Adams	2.57%	5.24%	6.22%	3.67%	1.11%
Ashland	1.66%	1.00%	1.83%	1.46%	0.81%
Barron	2.79%	2.60%	2.44%	1.95%	1.37%
Bayfield	1.60%	1.79%	1.11%	1.20%	0.91%
Brown	3.86%	2.98%	1.90%	1.77%	1.47%
Buffalo	1.87%	1.95%	1.71%	1.51%	1.51%
Burnett	1.70%	1.49%	1.04%	0.76%	0.51%
Calumet	3.40%	3.98%	2.83%	2.02%	2.58%
Chippewa	2.94%	2.87%	2.17%	2.00%	1.35%
Clark	2.15%	1.88%	1.80%	1.49%	1.42%
Columbia	3.27%	2.77%	2.13%	1.57%	1.25%
Crawford	2.10%	1.94%	1.77%	1.20%	0.98%
Dane	4.21%	4.11%	3.39%	2.36%	1.74%
Dodge	1.85%	2.73%	2.46%	1.65%	1.24%
Door	2.34%	2.03%	1.99%	1.60%	1.14%
Douglas	1.21%	1.39%	1.22%	1.62%	0.73%
Dunn	3.01%	3.06%	2.28%	1.96%	1.42%
Eau Claire	2.94%	2.22%	2.22%	1.99%	1.81%
Florence	1.17%	1.08%	0.80%	0.75%	0.57%
Fond du Lac	2.33%	2.60%	2.15%	1.89%	1.34%
Forest	1.81%	1.57%	1.70%	1.24%	0.88%
Grant	2.54%	2.57%	2.35%	1.70%	1.91%
Green	3.67%	3.38%	2.81%	1.95%	1.35%
Green Lake	1.61%	1.91%	1.51%	2.34%	1.12%
Iowa	2.25%	2.27%	2.72%	1.40%	1.06%
Iron	2.42%	1.09%	1.23%	0.85%	0.75%
Jackson	2.21%	2.71%	2.82%	1.50%	1.58%
Jefferson	3.06%	3.31%	2.39%	2.08%	1.32%



County	2005	2006	2007	2008	2009
Juneau	3.28%	3.48%	2.51%	3.97%	1.10%
Kenosha	3.41%	3.50%	2.74%	2.31%	2.05%
Kewaunee	2.65%	2.50%	1.42%	1.76%	1.93%
La Crosse	2.71%	2.88%	2.39%	1.65%	1.92%
Lafayette	2.98%	2.36%	2.23%	1.85%	2.02%
Langlade	2.06%	2.41%	1.58%	1.32%	1.15%
Lincoln	1.39%	1.80%	1.24%	1.22%	0.91%
Manitowoc	1.93%	2.45%	1.86%	1.47%	1.71%
Marathon	3.07%	3.20%	2.50%	2.79%	1.89%
Marinette	2.13%	2.09%	1.52%	1.38%	1.21%
Marquette	1.83%	2.59%	1.55%	1.38%	0.72%
Menominee	1.28%	0.99%	0.84%	0.89%	0.44%
Milwaukee	1.77%	2.27%	2.35%	1.57%	0.84%
Monroe	3.84%	4.06%	3.39%	2.51%	1.84%
Oconto	2.55%	2.78%	2.01%	1.83%	1.20%
Oneida	2.12%	1.73%	1.82%	1.16%	1.24%
Outagamie	3.46%	3.36%	2.78%	2.33%	1.53%
Ozaukee	2.33%	2.63%	2.68%	1.59%	1.18%
Pepin	2.53%	2.46%	2.28%	1.27%	0.98%
Pierce	3.41%	2.77%	2.08%	1.87%	0.87%
Polk	2.72%	3.22%	2.04%	1.36%	0.98%
Portage	2.13%	3.05%	2.23%	2.39%	1.65%
Price	1.25%	1.29%	1.42%	1.13%	0.68%
Racine	2.67%	2.52%	2.37%	1.62%	0.99%
Richland	1.59%	1.73%	1.36%	1.28%	0.74%
Rock	2.88%	2.85%	2.86%	2.12%	1.68%
Rusk	1.82%	2.24%	1.54%	2.11%	1.01%
St Croix	3.29%	2.31%	2.03%	1.97%	1.42%



County	2005	2006	2007	2008	2009
Sauk	6.36%	4.75%	2.63%	1.99%	1.25%
Sawyer	3.42%	3.47%	4.42%	2.84%	1.17%
Shawano	2.10%	1.78%	1.36%	1.07%	0.73%
Sheboygan	2.41%	2.26%	2.22%	1.21%	0.82%
Taylor	1.66%	1.58%	1.48%	1.75%	1.16%
Trempealeau	2.34%	2.50%	2.69%	2.06%	1.44%
Vernon	2.46%	3.41%	2.35%	1.85%	1.49%
Vilas	1.65%	1.18%	1.12%	1.18%	0.73%
Walworth	2.76%	3.06%	2.45%	1.79%	1.24%
Washburn	2.32%	2.21%	1.56%	1.20%	0.94%
Washington	3.53%	4.17%	3.32%	2.56%	1.70%
Waukesha	2.80%	2.43%	2.02%	1.85%	1.07%
Waupaca	2.29%	2.26%	1.75%	1.67%	0.90%
Waushara	2.08%	1.89%	1.41%	1.27%	0.92%
Winnebago	2.88%	2.84%	2.44%	2.02%	1.54%
Wood	1.58%	1.53%	1.31%	1.55%	1.03%
State Total	2.82%	2.81%	2.39%	1.88%	1.30%



County	2010	2011	2012	2013	2014
Adams	0.72%	0.29%	1.05%	0.55%	0.72%
Ashland	0.97%	0.64%	0.44%	0.48%	0.41%
Barron	0.75%	0.70%	0.92%	2.28%	0.94%
Bayfield	0.62%	0.33%	0.52%	0.42%	0.44%
Brown	0.85%	1.12%	1.02%	1.29%	1.58%
Buffalo	0.74%	0.70%	0.74%	0.59%	0.67%
Burnett	0.38%	0.37%	0.28%	0.58%	0.49%
Calumet	1.63%	1.51%	0.58%	0.97%	1.86%
Chippewa	1.13%	1.03%	1.64%	0.97%	1.12%
Clark	1.02%	0.91%	1.01%	1.61%	1.00%
Columbia	0.90%	1.01%	0.29%	0.39%	0.98%
Crawford	0.83%	0.83%	0.46%	0.77%	0.80%
Dane	1.21%	0.92%	0.95%	1.50%	2.19%
Dodge	0.74%	0.93%	0.71%	0.58%	0.82%
Door	0.96%	0.72%	0.73%	0.50%	0.63%
Douglas	0.88%	0.62%	0.47%	0.55%	1.21%
Dunn	0.80%	0.65%	0.78%	0.65%	1.11%
Eau Claire	1.08%	0.97%	1.22%	1.56%	1.78%
Florence	0.55%	1.32%	1.14%	0.19%	0.72%
Fond du Lac	0.97%	0.95%	0.67%	0.91%	1.39%
Forest	0.91%	0.72%	0.64%	0.69%	0.47%
Grant	1.35%	1.11%	1.05%	1.08%	1.72%
Green	0.80%	0.76%	0.58%	0.72%	0.94%
Green Lake	0.76%	0.47%	0.70%	0.86%	0.59%
Iowa	0.80%	0.60%	0.59%	0.53%	0.84%
Iron	0.63%	0.54%	0.15%	0.41%	0.48%
Jackson	1.02%	1.74%	0.77%	2.41%	1.07%
Jefferson	0.92%	0.77%	0.45%	0.60%	0.84%



County	2010	2011	2012	2013	2014
Juneau	0.76%	0.82%	0.86%	1.07%	1.67%
Kenosha	1.54%	0.67%	0.71%	0.55%	1.61%
Kewaunee	1.36%	0.91%	0.64%	0.97%	1.64%
La Crosse	1.02%	0.99%	1.07%	1.29%	1.34%
Lafayette	1.27%	1.74%	1.36%	0.77%	1.35%
Langlade	1.17%	0.78%	0.29%	0.61%	0.39%
Lincoln	0.51%	0.58%	0.29%	0.69%	0.98%
Manitowoc	0.88%	0.76%	0.66%	0.59%	0.69%
Marathon	0.94%	0.83%	0.57%	1.17%	0.97%
Marinette	0.92%	0.94%	1.04%	1.03%	0.96%
Marquette	0.76%	0.44%	0.52%	0.59%	0.56%
Menominee	0.35%	0.65%	0.47%	0.84%	0.40%
Milwaukee	0.62%	0.43%	0.67%	0.77%	0.89%
Monroe	1.26%	1.98%	1.40%	3.72%	2.16%
Oconto	0.77%	0.75%	0.60%	0.79%	0.76%
Oneida	0.68%	0.30%	0.49%	0.70%	0.88%
Outagamie	1.25%	1.06%	0.87%	0.99%	1.47%
Ozaukee	0.82%	0.67%	0.71%	0.81%	0.85%
Pepin	1.15%	0.63%	0.60%	1.14%	0.69%
Pierce	0.74%	0.70%	0.71%	1.02%	0.66%
Polk	0.49%	0.33%	0.51%	0.69%	1.14%
Portage	1.29%	0.79%	0.72%	1.24%	1.26%
Price	0.53%	0.58%	0.34%	0.48%	0.56%
Racine	0.29%	0.47%	0.61%	0.35%	0.59%
Richland	0.56%	0.90%	0.68%	0.54%	0.62%
Rock	0.55%	0.90%	0.89%	0.73%	0.78%
Rusk	0.40%	0.44%	0.52%	1.04%	0.95%
St Croix	0.53%	0.59%	0.69%	0.85%	0.72%



County	2010	2011	2012	2013	2014
Sauk	0.74%	0.56%	0.46%	1.36%	1.43%
Sawyer	1.09%	0.59%	0.53%	0.46%	0.64%
Shawano	0.64%	0.38%	0.43%	0.41%	0.50%
Sheboygan	0.63%	0.71%	0.47%	0.66%	0.48%
Taylor	0.91%	0.67%	0.46%	0.58%	0.80%
Trempealeau	1.04%	1.19%	1.84%	0.82%	1.16%
Vernon	1.13%	0.89%	0.98%	0.96%	0.82%
Vilas	0.46%	0.46%	0.34%	0.41%	0.39%
Walworth	0.91%	0.47%	0.42%	0.60%	0.57%
Washburn	0.67%	0.59%	0.35%	0.59%	0.64%
Washington	0.73%	0.71%	0.81%	0.81%	0.75%
Waukesha	0.76%	0.63%	0.82%	0.72%	1.04%
Waupaca	0.95%	0.60%	0.58%	0.85%	0.61%
Waushara	0.73%	0.46%	0.40%	0.80%	0.81%
Winnebago	0.86%	0.89%	0.65%	1.02%	1.03%
Wood	1.13%	1.05%	0.70%	0.83%	1.12%
State Total	0.86%	0.72%	0.74%	0.90%	1.12%



County	2015	2016	2017	2018	2019
Adams	1.10%	0.82%	1.51%	1.49%	1.35%
Ashland	0.89%	0.76%	0.55%	0.86%	0.91%
Barron	2.25%	1.38%	1.49%	1.25%	1.20%
Bayfield	0.55%	0.45%	0.62%	0.64%	0.56%
Brown	1.48%	1.37%	1.87%	1.84%	1.77%
Buffalo	0.99%	0.97%	0.90%	1.00%	0.99%
Burnett	0.46%	0.62%	0.96%	0.57%	0.84%
Calumet	1.50%	2.16%	2.29%	2.50%	2.29%
Chippewa	1.50%	1.79%	1.57%	2.37%	1.35%
Clark	1.03%	1.54%	1.09%	0.92%	3.69%
Columbia	0.66%	1.03%	1.26%	1.20%	1.52%
Crawford	1.20%	1.17%	0.98%	1.16%	0.73%
Dane	2.21%	2.48%	2.86%	2.60%	2.44%
Dodge	0.81%	0.92%	1.62%	1.10%	0.90%
Door	0.73%	0.93%	1.00%	0.92%	1.16%
Douglas	0.74%	0.73%	0.94%	1.03%	0.94%
Dunn	0.97%	1.27%	1.67%	2.07%	1.36%
Eau Claire	2.06%	2.35%	2.02%	2.89%	1.90%
Florence	0.83%	0.59%	0.68%	1.08%	0.98%
Fond du Lac	1.22%	1.49%	1.51%	1.48%	1.36%
Forest	0.46%	0.81%	0.77%	0.88%	0.75%
Grant	1.14%	1.28%	1.42%	1.70%	1.47%
Green	1.04%	1.16%	0.96%	1.31%	1.71%
Green Lake	0.68%	0.78%	0.81%	0.69%	0.75%
Iowa	0.88%	1.26%	1.92%	1.56%	1.56%
Iron	0.64%	0.45%	0.59%	0.51%	0.68%
Jackson	2.15%	1.59%	0.97%	1.44%	0.90%
Jefferson	0.82%	1.26%	1.10%	1.16%	1.33%



County	2015	2016	2017	2018	2019
Juneau	0.79%	1.52%	2.00%	1.16%	1.73%
Kenosha	2.59%	1.94%	2.17%	2.92%	1.84%
Kewaunee	1.53%	1.75%	0.75%	0.97%	1.08%
La Crosse	1.39%	1.51%	1.91%	1.73%	1.43%
Lafayette	1.25%	2.18%	0.34%	1.93%	1.16%
Langlade	0.89%	1.02%	0.79%	0.76%	0.71%
Lincoln	0.50%	0.61%	0.84%	0.76%	0.84%
Manitowoc	0.76%	0.88%	0.74%	0.95%	0.91%
Marathon	1.10%	1.46%	1.74%	1.59%	2.16%
Marinette	0.71%	0.80%	1.77%	1.55%	1.28%
Marquette	0.42%	0.76%	0.68%	0.83%	0.60%
Menominee	0.78%	0.91%	0.85%	0.91%	1.00%
Milwaukee	0.99%	1.40%	1.38%	1.43%	1.36%
Monroe	1.32%	1.68%	2.27%	2.08%	2.00%
Oconto	1.00%	0.91%	1.17%	1.40%	1.39%
Oneida	0.53%	0.66%	0.69%	0.64%	0.77%
Outagamie	1.53%	2.12%	1.71%	2.02%	1.90%
Ozaukee	0.96%	1.33%	1.57%	1.49%	1.96%
Pepin	1.02%	1.45%	1.44%	1.48%	0.61%
Pierce	2.07%	1.13%	1.12%	1.33%	1.93%
Polk	0.16%	0.67%	0.76%	0.84%	1.13%
Portage	1.00%	1.47%	1.43%	1.81%	2.04%
Price	0.53%	0.47%	0.61%	0.84%	0.58%
Racine	1.00%	0.86%	0.99%	1.25%	1.64%
Richland	1.08%	0.98%	1.12%	1.00%	0.69%
Rock	0.92%	1.28%	1.77%	1.28%	1.60%
Rusk	0.95%	0.78%	0.47%	0.63%	0.73%
St Croix	0.92%	1.35%	1.72%	1.62%	1.26%



County	2015	2016	2017	2018	2019
Sauk	1.57%	1.43%	1.85%	1.93%	2.74%
Sawyer	1.10%	0.87%	1.02%	1.37%	1.47%
Shawano	0.33%	0.60%	0.71%	0.76%	0.74%
Sheboygan	0.68%	0.64%	0.93%	1.28%	1.07%
Taylor	0.82%	1.08%	0.75%	0.82%	0.86%
Trempealeau	2.39%	2.35%	1.84%	1.02%	1.58%
Vernon	0.90%	1.24%	1.39%	1.47%	1.03%
Vilas	0.59%	0.55%	0.67%	0.86%	0.78%
Walworth	0.66%	0.70%	1.14%	1.03%	1.59%
Washburn	0.50%	0.78%	0.94%	0.70%	0.66%
Washington	1.37%	1.15%	1.54%	1.78%	1.73%
Waukesha	1.07%	1.63%	1.81%	1.57%	1.47%
Waupaca	0.57%	1.15%	0.86%	0.79%	0.96%
Waushara	0.64%	0.86%	0.55%	0.83%	1.04%
Winnebago	0.65%	1.30%	1.30%	1.43%	1.37%
Wood	0.95%	0.96%	0.97%	1.62%	1.57%
State Total	1.21%	1.43%	1.60%	1.62%	1.60%